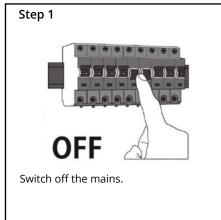
Delta LED Wall Lights Installation Guide

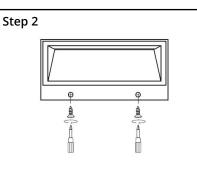
We strongly recommend that you read this manual carefully before installation. Installation MUST be carried out by a qualified and licensed electrician.

Models Parameters

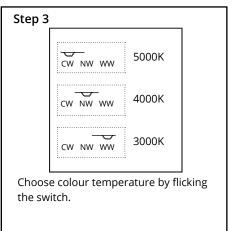
MLXD34518W18W LED Wall Light IP54 Tricolour WhiteMLXD34518M18W LED Wall Light IP54 Tricolour Matt Black

Installation Instructions

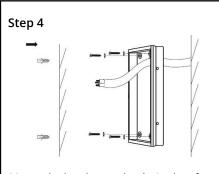




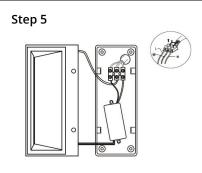
Unscrew and remove the mounting bracket.



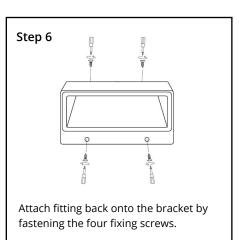
Replacement Warranty

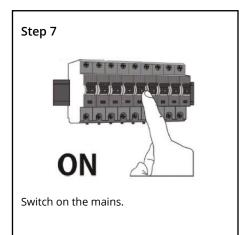


Mount the bracket on the desired surface using the four screws supplied.

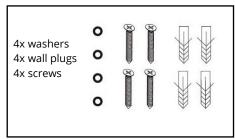


Wire to main as illustrated above.





Accessories Included





E: sales@martecltd.com.au | P: 02 8778 7500 www.martecaustralia.com.au

Delta LED Wall Lights Installation Guide

Data Table

Models	Power (W)	PF	ССТ (К)	Weight (KG)	Operation Temperature (Degree)	IP
MLXD34518W	18	≧0.5	3000 4000 5000		+40° -20°	54
MLXD34518M	18	≧0.5	3000 4000 5000		+40° -20°	54

WARNING

- Installation of product **MUST** follow SAA standards and meet local authority regulations.
- Installation **MUST** be carried out by a qualified and licensed electrician.
- Light **MUST** be earthed.
- Light MUST be firmly installed to a flat solid surface, wall or ceiling.
- DO NOT immerse any part of the light fitting into water or any form of liquid.
- **DO NOT** look directly into the LED light.
- The warranty is **VOID** if product is not installed according to this installation guide.

2 Year Replacement Warranty

Visit our website for details https://www.martecaustralia.com.au/warranty-statement/



